

ZOOM ZMA-1 BROADCAST MIC ARM





/!\ CAUTION

Something that could cause injury or damage to the equipment

When installing the mic arm and adjusting its position, be careful not to allow fingers to be pinched, for example.

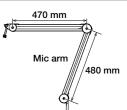
Included items





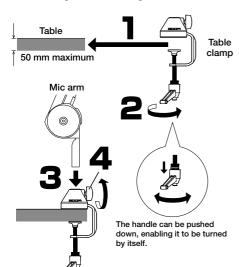
bushing

Flat cable fasteners

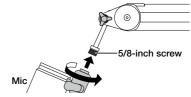


Installing on tables

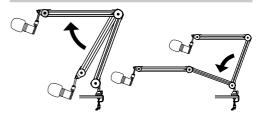
■ Installing on table edges



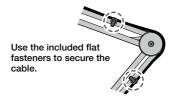
Attaching a mic



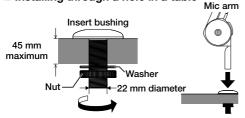
Adjusting the mic position



Securing the cable



■ Installing through a hole in a table



Specifications

Dimensions: 470 mm × 480 mm | Maximum load: 2 kg | Weight (mic arm: 1400 g, table clamp: 350 g, insert bushing: 100 g) Mic attachment screw: 5/8-inch

ZOOM CORPORATION 4-4-3 Kanda-surugadai, Chiyoda-ku, Tokyo 101-0062 Japan zoomcorp.com